

WHITLAM - Suburb Map



Prepared on 09/05/2024 by Ray White Canberra , 03 9725 7444 at Ray White Corporate Default. © Property Data Solutions Pty Ltd 2024 (pricefinder.com.au)

The materials are provided as an information source only. © ACT Planning and Land Authority May/2024. The Territory Data is the property of the Australian Capital Territory. No part of it may in any form or by any means (electronic, mechanical, microcopying, photocopying, recording or otherwise) be reproduced, stored in a retrieval system or transmitted without prior written permission. Enquiries should be directed to: Director, Customer Services ACT Planning and Land Authority GPO Box 1908 Canberra ACT 2601.



WHITLAM - Sales Statistics (Houses)

Year	# Sales	Median	Growth	Low	High
2021	5	\$ 540,000	0.0 %	\$ 370,000	\$ 1,488,000
2022	7	\$ 1,140,000	111.1 %	\$ 520,000	\$ 1,360,000
2023	25	\$ 1,350,000	18.4 %	\$ 320,000	\$ 1,930,000
2024	1	\$ 1,375,000	1.9 %	\$ 1,375,000	\$ 1,375,000

Median Sale Price

\$1.38m

Based on 22 recorded House sales within the last 12 months (Apr '23 - Mar '24)

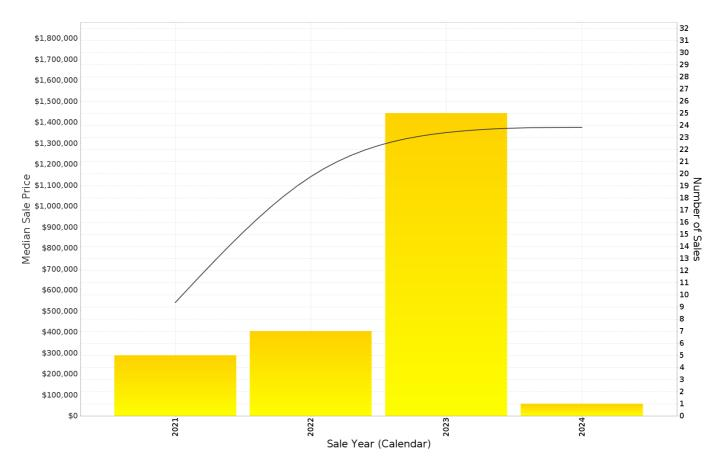
Based on a rolling 12 month period and may differ from calendar year statistics

Suburb Growth

+20.8%

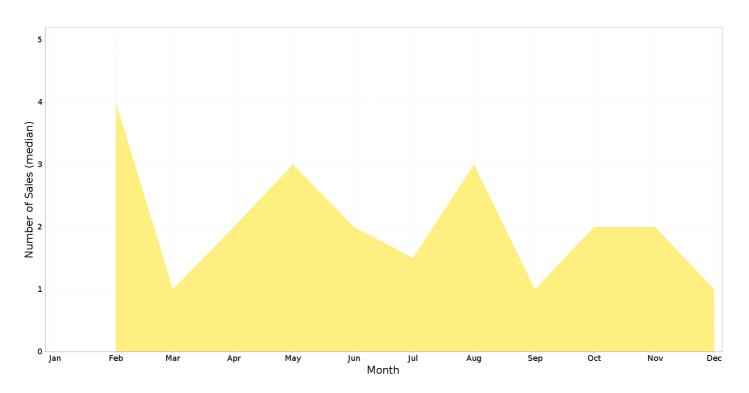
Current Median Price: \$1,377,500 Previous Median Price: \$1,140.000

Based on 33 recorded House sales compared over the last two rolling 12 month periods

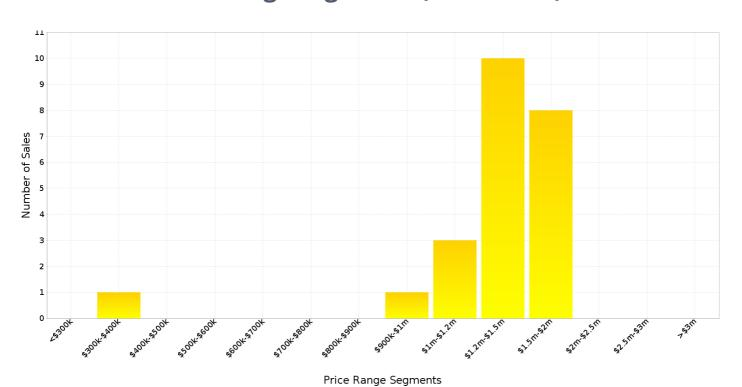




WHITLAM - Peak Selling Periods (3 years)

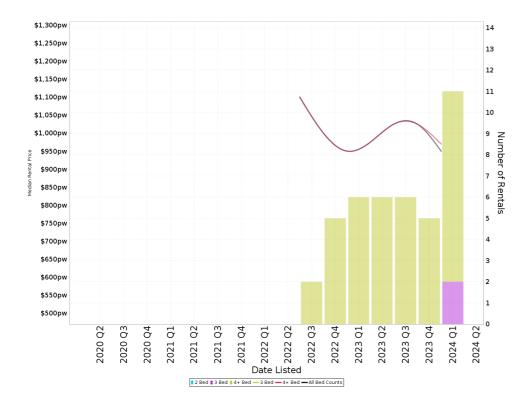


WHITLAM - Price Range Segments (12 months)





Median Weekly Rents (Houses)



Suburb Sale Price Growth

+20.8%

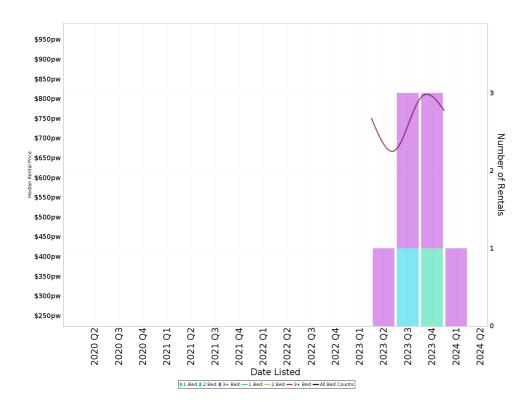
Current Median Price: \$1,377,500 Previous Median Price: \$1,140,000 Based on 33 registered House sales compared over the last two rolling 12 month periods.

Suburb Rental Yield

+3.7%

Current Median Price: \$1,377,500 Current Median Rent: \$985 Based on 28 registered House rentals compared over the last 12 months.

Median Weekly Rents (Units)



Suburb Sale Price Growth

N/A

Suburb Rental Yield

+3.1%

Current Median Price: \$1,178,000 Current Median Rent: \$710 Based on 8 registered Unit rentals compared over the last 12 months.

Prepared on 09/05/2024 by Ray White Canberra, 03 9725 7444 at Ray White Corporate Default. © Property Data Solutions Pty Ltd 2024 (pricefinder.com.au)

The materials are provided as an information source only. © ACT Planning and Land Authority May/2024. The Territory Data is the property of the Australian Capital Territory. No part of it may in any form or by any means (electronic, mechanical, microcopying, photocopying, recording or otherwise) be reproduced, stored in a retrieval system or transmitted without prior written permission. Enquiries should be directed to: Director, Customer Services ACT Planning and Land Authority GPO Box 1908 Canberra ACT 2601.



WHITLAM - Recently Sold Properties

Median Sale Price

\$1.38m

Based on 22 recorded House sales within the last 12 months (Apr '23 - Mar '24)

Based on a rolling 12 month period and may differ from calendar year statistics

Suburb Growth

+20.8%

Current Median Price: \$1,377,500 Previous Median Price: \$1,140,000

Based on 33 recorded House sales compared over the last two rolling 12 month periods

Sold Properties

22

Based on recorded House sales within the 12 months (Apr '23 - Mar '24)

Based on a rolling 12 month period and may differ from calendar year statistics





















WHITLAM - Properties For Rent

Median Rental Price

\$985 /w

Based on 28 recorded House rentals within the last 12 months (Apr '23 - Mar '24)

Based on a rolling 12 month period and may differ from calendar year statistics

Rental Yield

+3.7%

Current Median Price: \$1,377,500 Current Median Rent: \$985

Based on 22 recorded House sales and 28 House rentals compared over the last 12 months

Number of Rentals

28

Based on recorded House rentals within the last 12 months (Apr '23 - Mar '24)

Based on a rolling 12 month period and may differ from calendar year statistics











