

raywhitealderley.com.au



# **KELVIN GROVE - Sales Statistics (Houses)**

Year	# Sales	Median	Growth	Low	High
2006	65	\$ 435,500	0.0 %	\$ 300,000	\$ 875,000
2007	67	\$ 535,000	22.8 %	\$ 350,000	\$ 950,000
2008	54	\$ 616,500	15.2 %	\$ 425,000	\$ 1,475,000
2009	56	\$ 612,500	-0.6 %	\$ 272,500	\$ 1,775,000
2010	51	\$ 647,000	5.6 %	\$ 410,000	\$ 2,400,000
2011	42	\$ 602,500	-6.9 %	\$ 200,000	\$ 1,175,000
2012	49	\$ 650,000	7.9 %	\$ 415,000	\$ 915,000
2013	47	\$ 650,000	0.0 %	\$ 410,000	\$ 1,150,000
2014	66	\$ 676,475	4.1 %	\$ 485,000	\$ 1,200,000
2015	58	\$ 747,250	10.5 %	\$ 511,000	\$ 1,401,000
2016	53	\$ 836,500	11.9 %	\$ 567,500	\$ 1,320,000
2017	51	\$ 765,000	-8.5 %	\$ 495,000	\$ 2,310,000
2018	54	\$ 839,250	9.7 %	\$ 475,000	\$ 2,500,000
2019	41	\$ 787,500	-6.2 %	\$ 610,000	\$ 2,310,000
2020	37	\$ 840,000	6.7 %	\$ 525,000	\$ 1,300,000
2021	73	\$ 1,121,000	33.5 %	\$ 650,000	\$ 2,310,000
2022	58	\$ 1,314,000	17.2 %	\$ 810,000	\$ 3,747,000
2023	44	\$ 1,256,000	-4.4 %	\$ 735,000	\$ 2,250,000
2024	7	\$ 1,250,000	-0.5 %	\$ 1,100,000	\$ 2,265,000

# Median Sale Price \$1.25m

Based on 41 recorded House sales within the last 12 months (Apr '23 - Mar '24)

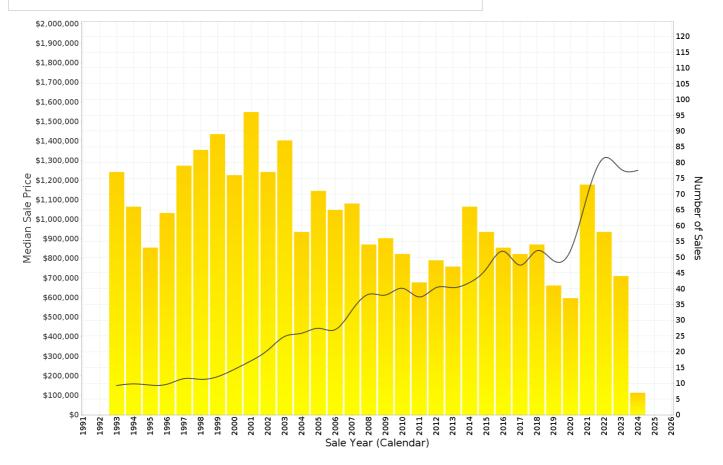
Based on a rolling 12 month period and may differ from calendar year statistics

## **Suburb Growth**

-8.9%

Current Median Price: \$1,253,000 Previous Median Price: \$1,375.000

Based on 92 recorded House sales compared over the last two rolling 12 month periods



### Prepared on 02/05/2024 by Ray White Alderley. © Property Data Solutions Pty Ltd 2024 (pricefinder.com.au)



# **KELVIN GROVE - Recently Sold Properties**

### **Median Sale Price**

\$1.25m

Based on 41 recorded House sales within the last 12 months (Apr '23 - Mar '24)

Based on a rolling 12 month period and may differ from calendar year statistics

## **Suburb Growth**

-8.9%

Current Median Price: \$1,253,000 Previous Median Price: \$1,375,000

Based on 92 recorded House sales compared over the last two rolling 12 month periods

## **# Sold Properties**

41

Based on recorded House sales within the 12 months (Apr '23 - Mar '24)

Based on a rolling 12 month period and may differ from calendar year statistics

















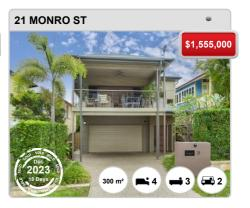


### Prepared on 02/05/2024 by Ray White Alderley. © Property Data Solutions Pty Ltd 2024 (pricefinder.com.au)









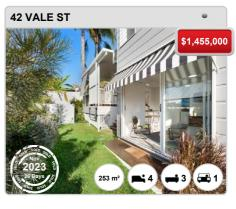


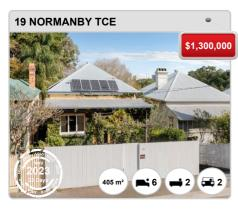
















### Prepared on 02/05/2024 by Ray White Alderley. © Property Data Solutions Pty Ltd 2024 (pricefinder.com.au)



# **KELVIN GROVE - Sales Statistics (Units)**

Year	# Sales	Median	Growth	Low	High
2006	107	\$ 340,000	0.0 %	\$ 180,000	\$ 900,000
2007	170	\$ 378,500	11.3 %	\$ 210,000	\$ 830,000
2008	103	\$ 428,000	13.1 %	\$ 250,000	\$ 4,015,000
2009	157	\$ 435,000	1.6 %	\$ 225,000	\$ 3,300,000
2010	138	\$ 422,500	-2.9 %	\$ 282,000	\$ 1,158,000
2011	159	\$ 454,000	7.5 %	\$ 285,000	\$ 1,911,937
2012	168	\$ 477,500	5.2 %	\$ 225,000	\$ 1,650,000
2013	274	\$ 477,500	0.0 %	\$ 218,000	\$ 1,754,500
2014	380	\$ 462,000	-3.2 %	\$ 275,000	\$ 1,825,000
2015	215	\$ 485,000	5.0 %	\$ 275,000	\$ 1,450,000
2016	92	\$ 450,000	-7.2 %	\$ 278,000	\$ 2,345,000
2017	99	\$ 418,000	-7.1 %	\$ 270,000	\$ 1,675,000
2018	82	\$ 415,000	-0.7 %	\$ 226,000	\$ 910,000
2019	84	\$ 412,750	-0.5 %	\$ 255,000	\$ 2,800,000
2020	97	\$ 425,000	3.0 %	\$ 211,000	\$ 1,200,000
2021	195	\$ 460,000	8.2 %	\$ 250,000	\$ 2,600,000
2022	182	\$ 453,000	-1.5 %	\$ 284,000	\$ 9,000,000
2023	201	\$ 490,000	8.2 %	\$ 298,000	\$ 1,550,000
2024	34	\$ 470,000	-4.1 %	\$ 231,000	\$ 1,875,000

# Median Sale Price \$485k

Based on 186 recorded Unit sales within the last 12 months (Apr '23 - Mar '24)

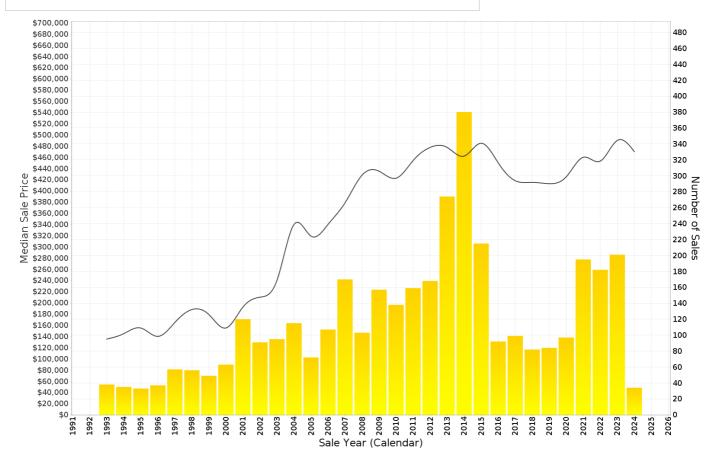
Based on a rolling 12 month period and may differ from calendar year statistics

# Suburb Growth

+4.9%

Current Median Price: \$485,000 Previous Median Price: \$462,500

Based on 367 recorded Unit sales compared over the last two



### Prepared on 02/05/2024 by Ray White Alderley. © Property Data Solutions Pty Ltd 2024 (pricefinder.com.au)



# **KELVIN GROVE - Recently Sold Properties**

## **Median Sale Price**

\$485k

Based on 186 recorded Unit sales within the last 12 months (Apr '23 - Mar '24)

Based on a rolling 12 month period and may differ from calendar year statistics

## **Suburb Growth**

+4.9%

Current Median Price: \$485,000 Previous Median Price: \$462,500

Based on 367 recorded Unit sales compared over the last two rolling 12 month periods

## **# Sold Properties**

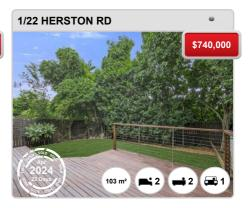
186

Based on recorded Unit sales within the 12 months (Apr '23 - Mar '24)

Based on a rolling 12 month period and may differ from calendar year statistics



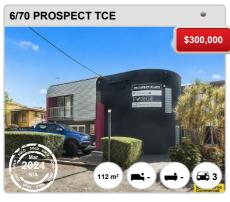

















### Prepared on 02/05/2024 by Ray White Alderley. © Property Data Solutions Pty Ltd 2024 (pricefinder.com.au)





























### Prepared on 02/05/2024 by Ray White Alderley. © Property Data Solutions Pty Ltd 2024 (pricefinder.com.au)